

Appendix E – Ratio of Volume to Capacity Model Outputs



Table of Contents Appendix E

Figure E 1: AM Peak Volume Over Capacity (V/C) Ratio Bands Above 80% at 2011 (from EERM) Figure E 2: SATURN Values 2021RC - Road Network without Hertfordshire RSS Growth Figure E 3: SATURN Values 2021MP - Road Network with Hertfordshire RSS Growth Figure E 4: SATURN Values 2021MPI - Road Network with Hertfordshire RSS Growth and Interventions Figure E 5: SATURN Values 2031MP - Road Network with Hertfordshire RSS Growth

Figure E 6: SATURN Values 2031MP - Road Network with Hertfordshire RSS Growth and Interventions



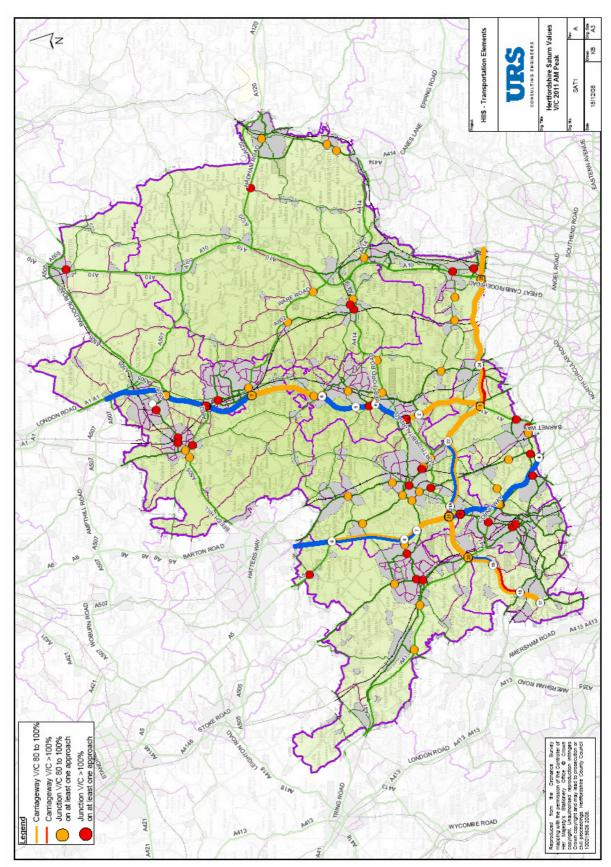


Figure E 1: AM Peak Volume Over Capacity (V/C) Ratio Bands Above 80% at 2011 (from EERM)



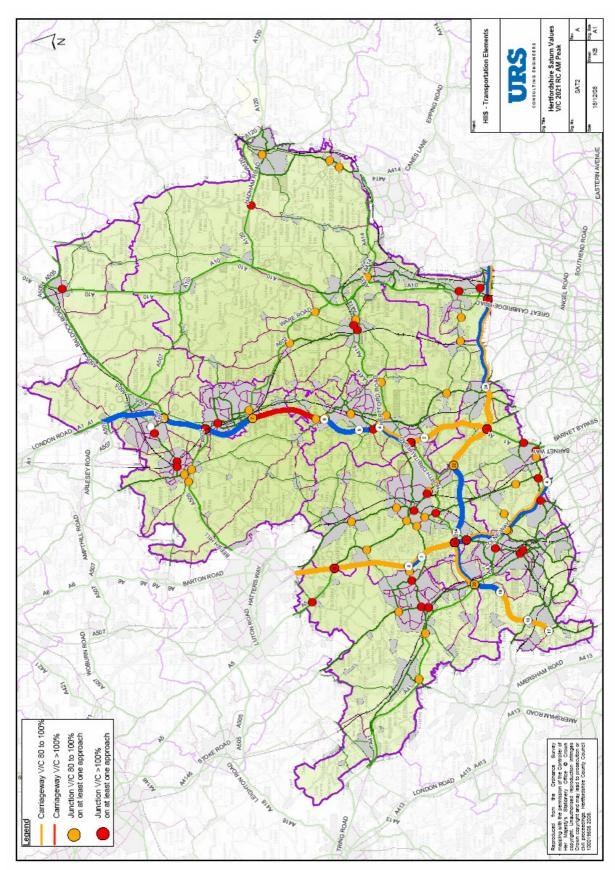


Figure E 2: SATURN Values 2021RC - Road Network without Hertfordshire RSS Growth



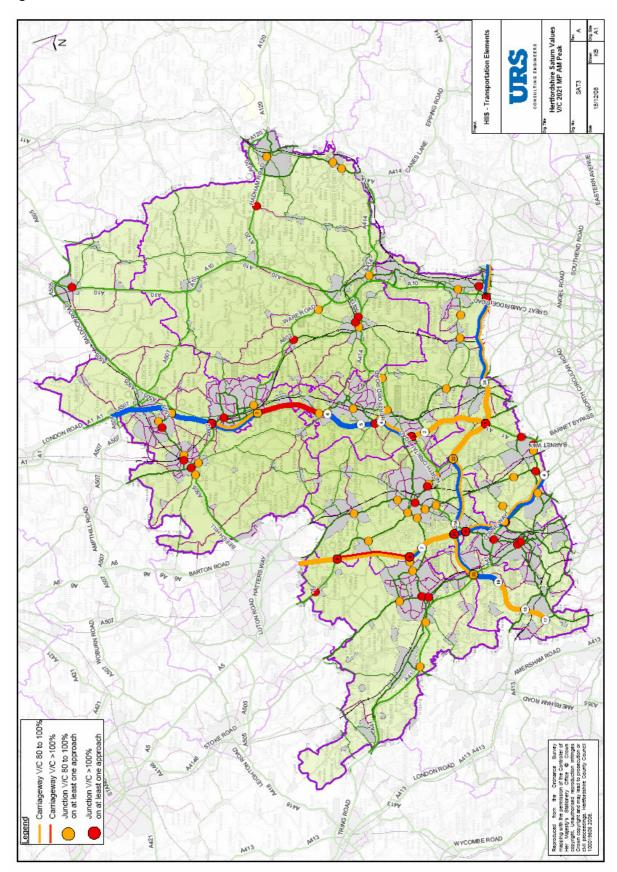


Figure E 3: SATURN Values 2021MP - Road Network with Hertfordshire RSS Growth